

Electrical Advanced:

- 12mm plywood grip deck floor throughout rear
- 3 Bar commercial grade roof rack with 3 x ratchets and straps and eye bolts
- Flow through vent x2
- 2 x rollers on rear bar
- Jet Rack Horizontal Ladder holder system mounted internally to centre of roof
- 4m long 100mm Conduit pipe holder attached to roof racks
- Tow bar and wiring with integrated Step
- Seat Covers

Shelving:

In Side Sliding Door

- 5 x drawers
- 4 x pull out plastic tool cases integrated into shelving system
- 2 tier of open shelves with dividers on top of drawers

Rear Door


- Underfloor pull out drawer with integrated lock 1100mm wide x 1400mm deep x 290mm high with rubber mat and dividers
- 12mm Grip plywood deck on top of false floor

Passenger Side

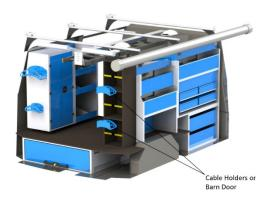
- Lockable cabinet unit mm. 507x966x353 with 2 x Shelves
- 4 Tier open shelf racking with dividers and rubber matting
- 1 x Large Cable / Hose holder
- 1 x Medium Cable / Hose holder

Driver side

• 4 tier open shelving with dividers





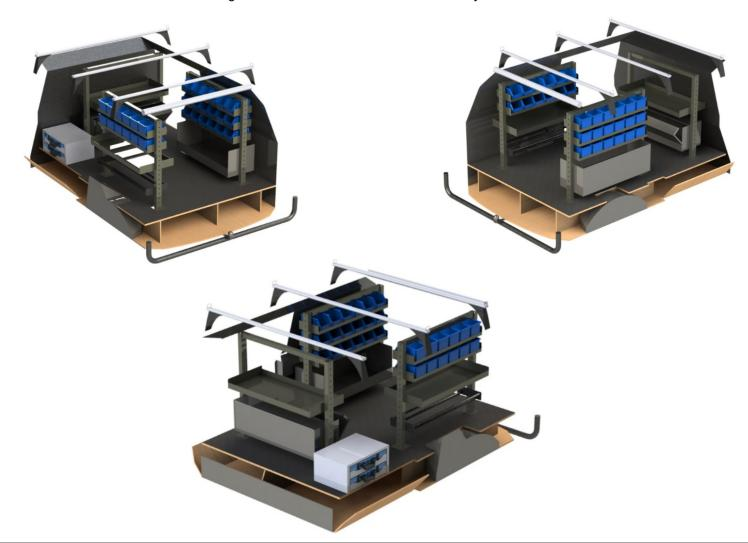






Electrical Standard:

- 12mm Grip Marine grade plywood floor
- 12mm False floor with storage for step ladders under with additional steel false floor mounting for additional top loading - 680mm Space at the rear on Left hand side and 540mm space on right hand side
- Fold down underfloor storage flaps in both sliding door areas
- Black Fleck Carpet on top of false floor
- 2 x Trade System TS150 Shelving 1 either side at rear with 23 bins on RH side, 12 bins on LH side
- RH bay 1 x parcel tray
- LH bay 1 x cable tray, 1 x book tray
- 1 x Trade System TS150 Shelving attached to bulkhead with 1 x lock box and 1 x parcel tray
- 2 x Elite Shelving Cases and mount
- 3 bar commercial grade Auto Transform roof rack with 6 x eyes and full width ladder roller








Electrical Basic:

- Fibreglass Bulkhead behind driver & passenger seats
- Tow bar and wiring
- Standard plywood floor in rear of van
- 3 x Bar heavy duty roof racks
- 3 x Stainless steel ratchets with tie straps
- 3 x Eye bolt tie hooks
- 1 x Tradesman Shelving unit in rear left side position 1200mm High x 1000mm wide with 2 x levels of plastic bins and cable tray
- Lockable tool box incorporated into left side shelving unit
- 1 x Tradesman Shelving unit in rear right side position 1200mm High x 1000mm wide with 4 x levels of plastic bins
- 1 x Tradesman Shelving unit in front right side position facing out sliding door 1200mm High x 1000mm wide with 5 x levels of plastic bins











Electrical - Ute:

- 2 x Sliding drawers between wheel arches
- Grip plywood false floor
- Fibreglass canopy
- Side flip up windows
- 2 x Elite shelving levels of plastic bins facing out both windows
- Step ladder storage system, Suspended internally from roof



